

## **Product Note**

#### HSBC Banking and PSU Debt Fund (HBPF) (Erstwhile L&T Banking and PSU Debt Fund)

Banking and PSU Fund - An open ended debt scheme predominantly investing in debt instruments of banks, public sector undertakings, public financial institutions and municipal bonds. A relatively high interest rate risk and relatively low credit risk.

March 2023

| Fund Category                | Fund Manager                       | Benchmark <sup>1, 2</sup>         | Inception Date | AUM            |
|------------------------------|------------------------------------|-----------------------------------|----------------|----------------|
| Banking and PSU<br>Debt Fund | Mahesh Chhabria<br>and Jalpan Shah | NIFTY Banking & PSU<br>Debt Index | 12 Sep 2012    | Rs. 3779.08 Cr |

| Quantitative Data |           |
|-------------------|-----------|
| Average Maturity  | 2.94 year |
| Modified Duration | 2.49 year |
| Macaulay Duration | 2.65 year |
| Yield to Maturity | 7.66%     |

| Minimum Investment     |             |                                   |  |  |  |  |
|------------------------|-------------|-----------------------------------|--|--|--|--|
| Lumpsum<br>5,000       | SIP<br>`500 | Additional<br>Purchase<br>s`1,000 |  |  |  |  |
| Entry Load / Exit Load |             |                                   |  |  |  |  |
| NA / NIL               |             |                                   |  |  |  |  |

# Why HSBC Banking and PSU Debt Fund?

- The scheme is ideally suited for investors seeking a very high portfolio quality and targeting higher tax-adjusted returns compared to traditional investment options over a 3 year period
- The fund offers a prudent portfolio considering the risk appetite whilst seeking optimal returns
- Markets have seen a sharp rise in short to medium term yields over the last few months; the ~3 year point on the curve offers good value
- HSBC Banking and PSU Debt Fund is predominantly positioned in the ~3 year segment to benefit from this move

# **Fund Strategy**

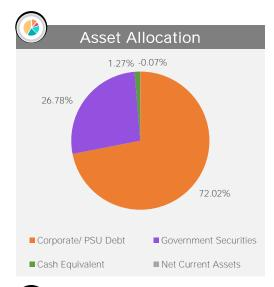
- The Fund follows a passive roll-down strategy targeting Jan-Mar 2026 maturity, with majority of the securities in a +/- 1 year band of the target maturity
- The strategy offers best of both worlds predictability of a close ended FMP and flexibility of an open-ended structure
- Continues to maintain the highest credit quality, with 100% of the portfolio in AAA or equivalent securities

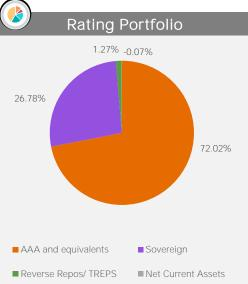
<sup>&</sup>lt;sup>1</sup> SEBI vide its circular no. SEBI/HO/IMD/IMD/IMD/IDF3/P/CIR/2021/652 dated October 27, 2021, on 'Guiding Principles for bringing uniformity in Benchmarks of Mutual Fund Schemes' has introduced two-tiered structure for benchmarking of certain categories of schemes. Accordingly, the benchmark has been classified as Tier 1 benchmark. Furthermore, the same is effective from 01 December 2021. <sup>2</sup> Fund's benchmark has changed with effect from April 01, 2022. Fund strategy as on Jan '23. Data as on 28 Feb 2023

# Portfolio

| Issuer   | Rating                   | % to Net<br>Assets |
|--|--------------------------|--------------------|
| Corporate/ PSU Debt                                  |                          |                    |
| Corporate Bonds / Debentures                         |                          | 72.02%             |
| Power Finance Corporation Limited                    | CRISIL AAA               | 9.26%              |
| National Bank for Agriculture and Rural Development  | CRISIL AAA /<br>ICRA AAA | 8.59%              |
| Export Import Bank of India                          | CRISIL AAA               | 6.85%              |
| Indian Oil Corporation Limited                       | ICRA AAA /<br>CRISIL AAA | 9.36%              |
| Rec Limited  | CRISIL AAA /<br>CARE AAA | 9.32%              |
| Small Industries Development Bank of India           | CARE AAA/<br>ICRA AAA    | 8.34%              |
| Indian Railway Finance Corporation Limited           | CRISIL AAA /<br>CARE AAA | 6.35%              |
| Power Grid Corporation of India Limited              | CRISIL AAA               | 3.81%              |
| Housing and Urban Development Corporation<br>Limited | ICRA AAA                 | 2.93%              |
| Axis Bank Limited                                    | CRISIL AAA               | 2.65%              |
| HDFC Bank Limited                                    | CARE AAA                 | 2.47%              |
| NTPC Limited   | CRISIL AAA               | 1.78%              |
| Kotak Mahindra Bank Limited                          | CRISIL AAA               | 0.14%              |
| Nuclear Power Corporation Of India Limited           | CRISIL AAA               | 0.10%              |
| Housing Development Finance Corporation Limited      | CRISIL AAA               | 0.07%              |
| Government Securities                                |                          | 26.78%             |
| 5.74% GOI 15NOV2026                                  | SOVEREIGN                | 13.64%             |
| 5.63% GOI 12APR2026                                  | SOVEREIGN                | 13.14%             |
| Cash Equivalent                                      |                          | 1.20%              |
| TREPS*   |                          | 1.27%              |
| Net Current Assets                                   |                          | -0.07%             |
| Total Net Assets as on 28-FEBRUARY-2023              |                          | 100.00%            |

<sup>\*</sup>TREPS: Tri-Party Repo





# Ratings allocation in HBPF

Currently HBPF has invested ~72.02% in instruments (AAA and equivalent), while ~26.78% held in Sovereign.

### Investment Objective

The investment objective of the Scheme is to generate reasonable returns by primarily investing in debt and money market securities that are issued by Banks, Public Sector Undertakings (PSUs) and Public Financial Institutions (PFIs) in India. There is no assurance that the objective of the Scheme will be realised and the Scheme does not assure or guarantee any returns.



principal will be at Moderate risk

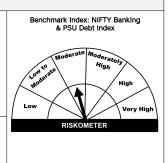
HSBC Banking & PSU Debt Fund (Erstwhile L&T Banking and PSU Debt Fund) Banking and PSU Fund - An open-ended debt scheme primarily investing in debt instruments

of banks, public sector undertakings, public financial institutions and municipal bonds. A relatively high interest rate risk and relatively low credit risk.

#### This product is suitable for investors who are seeking\*:

- Generation of reasonable returns and liquidity over short term
- Investment predominantly in securities issued by Banks, Public Sector Undertakings and Public Financial Institutions and municipal corporations in India
- \* Investors should consult their financial advisers if in doubt about whether the product is suitable for

Note on Risk-o-meters: Riskometer is as on 28 Feb 2023, Any change in risk-o-meter shall be communicated by way of Notice cum Addendum and by way of an e-mail or SMS to unitholders of that particular scheme



| Potential Risk Class (HSBC Banking and PSU Debt Fund)                 |                          |                    |                              |  |  |  |
|---|--------------------------|--------------------|------------------------------|--|--|--|
| Credit Risk →   | Relatively Low (Class A) | Moderate (Class B) | Relatively High<br>(Class C) |  |  |  |
| Interest Rate Risk↓   |                          |                    |                              |  |  |  |
| Relatively Low (Class I)  |                          |                    |                              |  |  |  |
| Moderate (Class II)   |                          |                    |                              |  |  |  |
| Relatively High (Class III)   | A-III                    |                    |                              |  |  |  |
| A Scheme with Relatively High interest rate risk and Low credit risk. |                          |                    |                              |  |  |  |

Note - Sonal Gupta shall be dedicated fund manager for investments in foreign securities by all the schemes of HSBC Mutual Fund.

Past performance is not an indicator of future returns. Source: HSBC Asset Management India, data as at 28 Feb 2023,

Disclaimer: This document has been prepared by HSBC Asset Management (India) Private Limited (HSBC) for information purposes only and should not be construed as i) an offer or recommendation to buy or sell securities, commodities, currencies or other investments referred to herein; or ii) an offer to sell or a solicitation or an offer for purchase of any of the funds of HSBC Mutual Fund; or iii) an investment research or investment advice. It does not have regard to specific investment objectives, financial situation and the particular needs of any specific person who may receive this document. Investors should seek personal and independent advice regarding the appropriateness of investing in any of the funds, securities, other investment or investment strategies that may have been discussed or referred herein and should understand that the views regarding future prospects may or may not be realized. In no event shall HSBC Mutual Fund/HSBC Asset management (India) Private Limited and / or its affiliates or any of their directors, trustees, officers and employees be liable for any direct, indirect, special, incidental or consequential damages arising out of the use of information / opinion herein.

This document is intended only for those who access it from within India and approved for distribution in Indian jurisdiction only. Distribution of this document to anyone (including investors, prospective investors or distributors) who are located outside India or foreign nationals residing in India, is strictly prohibited. Neither this document nor the units of HSBC Mutual Fund have been registered under Securities law/Regulations in any foreign jurisdiction. The distribution of this document in certain jurisdictions may be unlawful or restricted or totally prohibited and accordingly, persons who come into possession of this document are required to inform themselves about, and to observe, any such restrictions. If any person chooses to access this document from a jurisdiction other than India, then such person do so at his/her own risk and HSBC and its group companies will not be liable for any breach of local law or regulation that such person commits as a result of doing so. © Copyright. HSBC Asset Management (India) Private Limited 2023, ALL RIGHTS RESERVED.

HSBC Mutual Fund, 9-11th Floor, NESCO - IT Park Bldg. 3, Nesco Complex, Western Express Highway, Goregaon East, Mumbai 400063. Maharashtra. GST - 27AABCH0007N1ZS, Email: investor.line@mutualfunds.hsbc.co.in | Website: www.assetmanagement.hsbc.co/in

Mutual fund investments are subject to market risks, read all scheme related documents carefully.