# Asset allocation and wealth creation

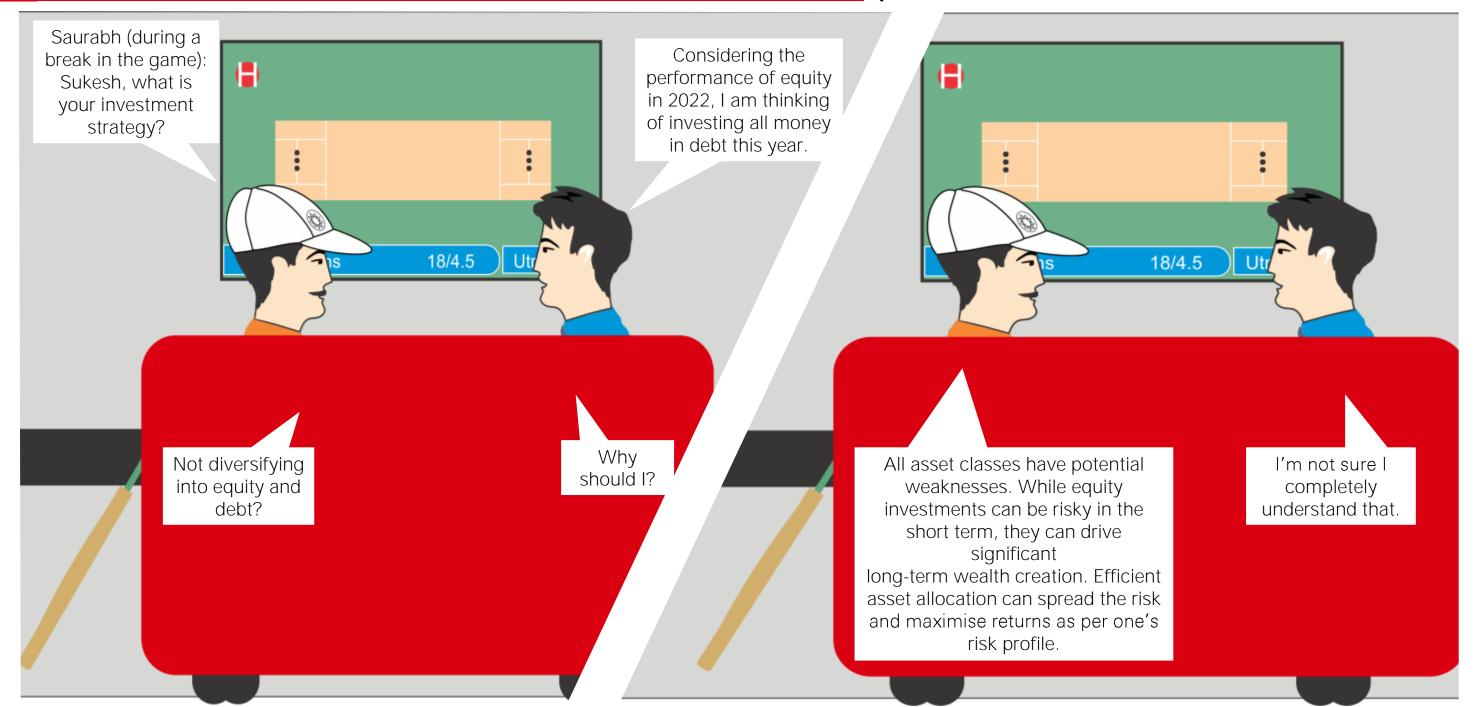
Aim to Meet financial goals and maximise wealth

An Investor Awareness & Education Initiative



# Diversify your portfolio to mitigate risks and maximise rewards

Saurabh and Sukesh are watching a cricket match when...





# Asset allocation is an imperative for successful financial planning

team Saurabh: Can a cricket team work with just specialist batsmen? No. 18/4.5 18/4.5 Terrible What if the team Precisely. Every team needs the right mix of batsmen, bowlers and idea. a keeper. This may vary based on ground conditions and the game comprised only specialist bowlers format. Similarly, in financial planning, it is important for an investor to diversify across asset classes, based on lifetime goals or keepers? and risk profiles. This is asset allocation.

Diversify your

portfolio akin to a winning cricket

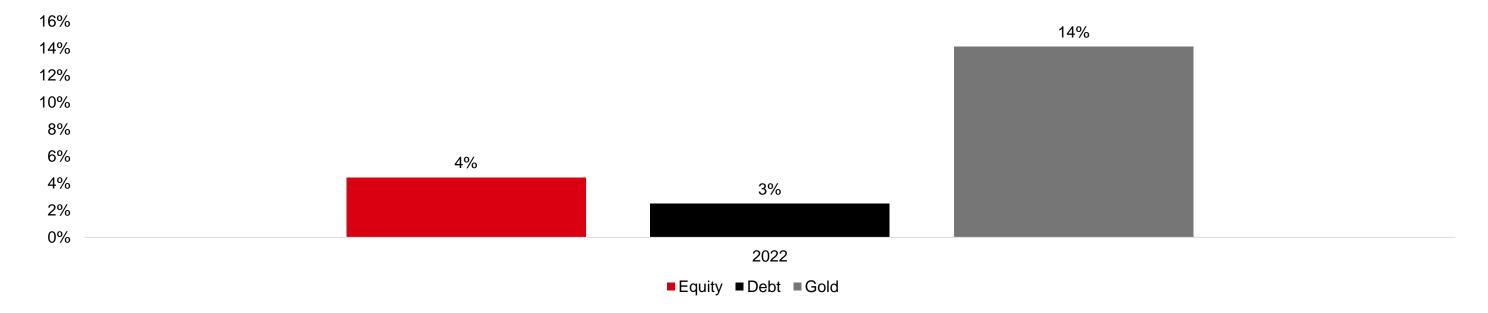


What do the years gone by teach us?



## 2022 was a volatile year, in which gold was the top performer

- ◆ Gold delivered an impressive 14% return in calendar year 2022, the highest in the category since 2020
- Geo-political tensions between Russia and Ukraine, global recession worries amid policy tightening by major central banks buoyed the asset class
- Equities ended up on second spot among the major asset classes, giving 4% return during the calendar year 2022
- ◆ Debt gave the lowest returns among the major asset classes, rising 3% on year in 2022



Equity represented by S&P BSE SENSEX, debt by CRISIL Composite Bond Fund Index, and gold by India Bullion and Jewellers Association (IBJA) spot gold prices (PM) (per 10 gram) Sensex value as of 31-Jan-2023 is 59549.9

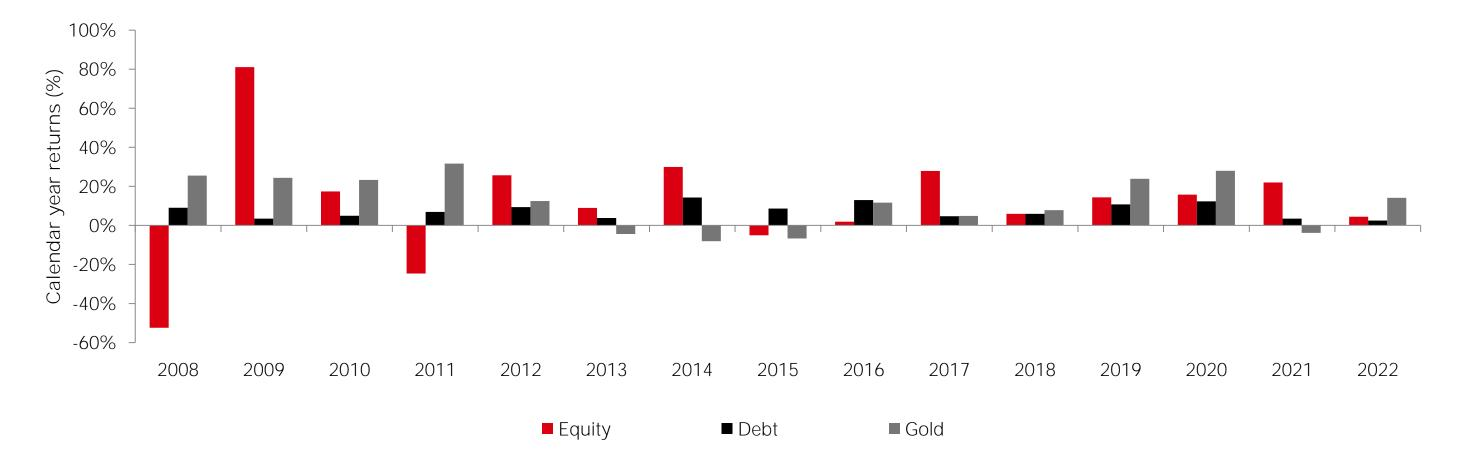
Source: BSE, CRISIL Research



## What does the performance history of asset classes indicate?

♦ Different asset classes outperform each other across different time periods

The best asset changes every year



Equity represented by S&P BSE Sensex, Debt by CRISIL Composite Bond Fund Index, and Gold by IBJA spot gold prices (PM) (per 10 gram), Calendar Year Absolute Returns Sensex value as of 31-Jan-2023 is 59549.9

Source: BSE, CRISIL Research, Data as at December 2022, Past performance may or may not sustain and does not guarantee future performance.



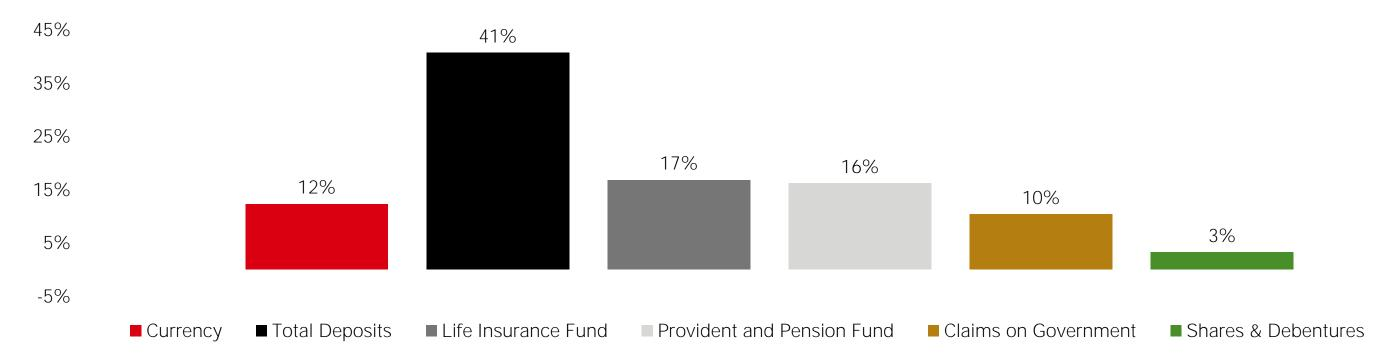
# Status of individual asset classes



### Indians have a traditional bias for the fixed income category

- Traditionally, Indians have favoured debt investments, primarily bank fixed deposits
- Post office savings schemes and provident funds (public and employee) follow closely in popularity
- ◆ The higher preference for fixed-income instruments is reflected in India's household savings data
  - Deposits and cash account for ~71% of the total gross financial savings of an average Indian household

#### Components of household financial savings

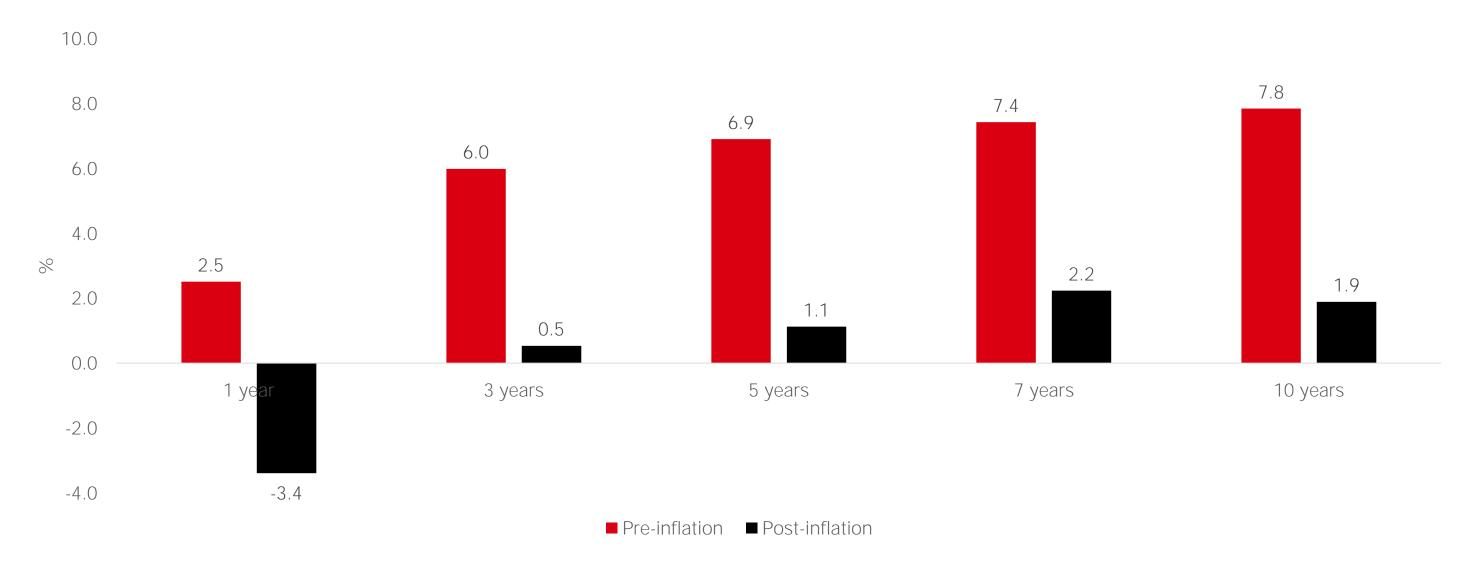


Source: RBI, Data as of FY22



## Debt may not offer adequate inflation-adjusted returns

Inflation tends to erode returns from fixed-income instruments, resulting in low real returns (post-inflation) in the hands of the investor



Debt represented by CRISIL Composite Bond Fund Index, inflation by average of annual CPI-IW inflation.

Data as of December 31, 2022

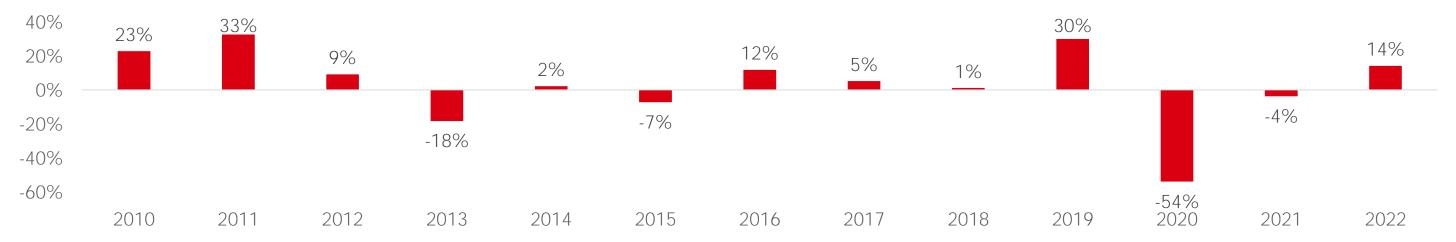
Source: Labourbureau.nic.in, CRISIL Research



### Gold, commodities, and real estate are fluctuating and risky

- Gold: Allocate in moderation
  - While this asset class tends to have a positive growth trajectory in the long term, it is prone to short-term fluctuations
  - Investors should invest in gold in moderation, primarily for portfolio diversification and as a hedge against economic slowdown/recession
- Real estate: Tough to call, has significant risks
  - Project delays
  - Title issues
  - Illiquid investment
  - Varied returns
- Commodities: Regulations still evolving

### Gold – fluctuating returns, potential hedge against economic slowdown or recession



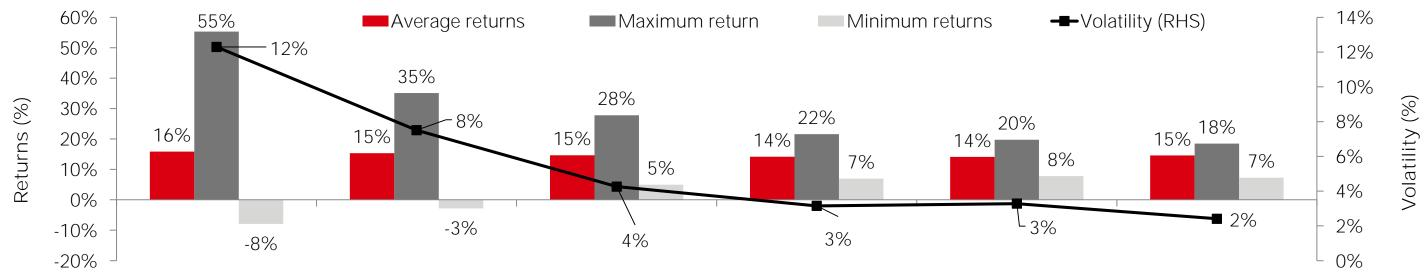
Gold represented by gold by IBJA spot gold prices (PM) (per 10 gram)
Source: CRISIL Research, Data as December 2022
Past performance may or may not sustain and does not guarantee future performance.



### Equity - volatile in the short-term, but has attractive long-term potential

- ♦ While equity is a good investment option for a young as well as other types of investors, the asset class is beneficial over the long term
- Equity is exposed to volatility in the short term
- As evident from the returns distribution chart below, the percentage of positive returns increases as the investment horizon increases
- ♦ Similarly, the holding period returns chart shows there are no negative returns for an investment period of above 15 years
- Another benefit of long-term investing is that volatility decreases with an increase in the investment horizon

#### Holding period returns



5 Year holding period 10 Year holding period 15 Year holding period 20 Year holding period 25 Year holding period 30 Year holding period

Average annualised returns on a daily rolling basis since inception (1979) of S&P BSE Sensex considered across various holding periods Sensex value as of 31-Jan-2023 is 59549.9 Source: BSE, CRISIL Research, Data as of December 31, 2022 Past performance may or may not sustain and does not guarantee future performance.



# Investor approach



### Asset allocation – The key factor

- Allocating funds solely to a single asset class is not prudent as it may not garner efficient inflation- and risk-adjusted returns
- ◆ Different levels of correlation among different asset classes provide the portfolio with an effective hedge
- The basic premise of asset allocation is to spread risk from higher-risk to lower-risk asset classes, and maximise risk-adjusted returns based on the risk profile
- Asset allocation is an investment strategy to determine how much of one's portfolio is to be invested in different asset classes, depending on one's risk-taking ability and financial goals
- Further, allocation is not only between asset classes but also within an asset class
  - Equity sub-asset allocation based on market cap (large, mid- and small cap) and sector or theme
  - Debt sub-asset allocation based on maturity (short- and long-term)
- Asset allocation can help meet financial goals and maximise wealth

HSBC Mutual Fund

### Asset allocation reduces volatility, provides better risk-adjusted returns

- To test the benefit of asset allocation, we compared the returns, volatility and risk-adjusted returns under individual asset classes -- equity, debt and gold -- with those under asset allocation combination of the three classes (in a ratio of 40:40:20, respectively) since 2007
- The asset allocation combination fares well on all the three parameters returns, volatility and risk-adjusted returns

### Asset allocation versus solitary asset-class performance

	Equity (100%)	Debt (100%)	Gold (100%)	Equity (40%) / Debt (40%) / Gold (20%)
Returns	9.88%	7.43%	11.80%	10.10%
Volatility	21.48%	2.92%	14.88%	9.08%
Risk-adjusted returns	0.18	0.49	0.39	0.45

Equity represented by Nifty 50, debt represented by CRISIL Composite Bond Fund Index, and gold represented by IBJA spot gold prices (PM) (per 10 gram) Nifty 50 value as of 31-Jan-2023 is 17662.15

For risk adjusted returns, risk free rate has been considered at 6% (average of 91-days T-Bill cutoff yields between Jan 2007-December 2022)
Source: NSE, CRISIL Research Analysis done for illustration purposes only; asset allocation will vary based on the individual's risk-return profile and investment horizon Past performance may or may not sustain and does not guarantee future performance.



# Goal-based asset allocation



## Goal-based asset allocation to achieve specific goals

- A goal-based approach involves investing to achieve specific goals (small, medium and long-term) by allocating money to different asset classes in sync with one's risk capacity and time horizon
- Let us take the hypothetical case of a young professional
  - His/ her priorities across different time horizons are captured in the table below. Based on those, he/she can allocate funds across asset classes

Want	Goal – Buying a car Investment objective – Stability Asset allocation – Moderately conservative	Goal – Buying a vacation home  Investment objective – Stability and growth  Asset allocation – Moderately aggressive	Goals – Foreign vacation, estate planning Investment objective – Growth Asset allocation – Aggressive
Need	Goals – Child care, down-payment on home Investment objective – Stability Asset allocation – Conservative	Goals – Children's education, parent care in oldage  Investment objectives – Stability and growth  Asset allocation – Moderate	Goals – Retirement, children's marriage Investment objective – Growth Asset allocation – Moderately aggressive
	Short term	Medium term	Long term

For representation purpose only, it may differ on a case-to-case basis)

Past performance may or may not sustain and does not guarantee future performance.

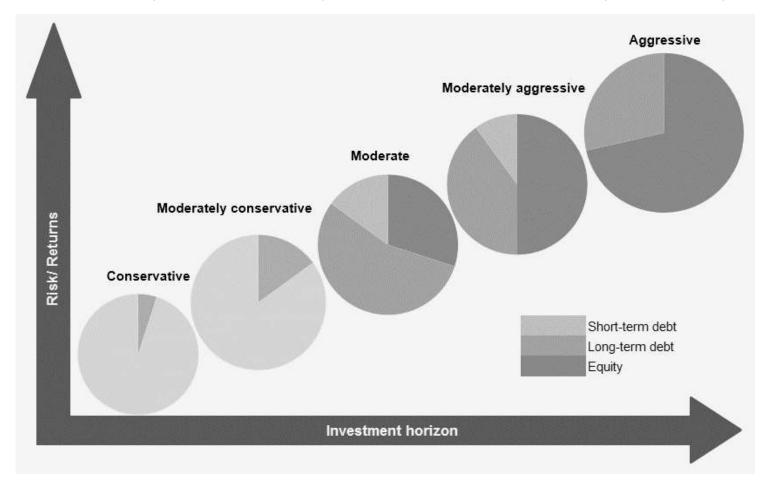


### Asset allocation based on risk profile

 Risk profiling involves investors assessing themselves on various parameters to evaluate their risk-taking capacity, and accordingly allocating money to different asset classes

• Risk profiling is usually undertaken via a formal questionnaire-based process where investors answer questions that probe their goals, risk-taking capacity

and suitability



For representation purpose only; may differ on a case-to-case basis

Past performance may or may not sustain and does not guarantee future performance.

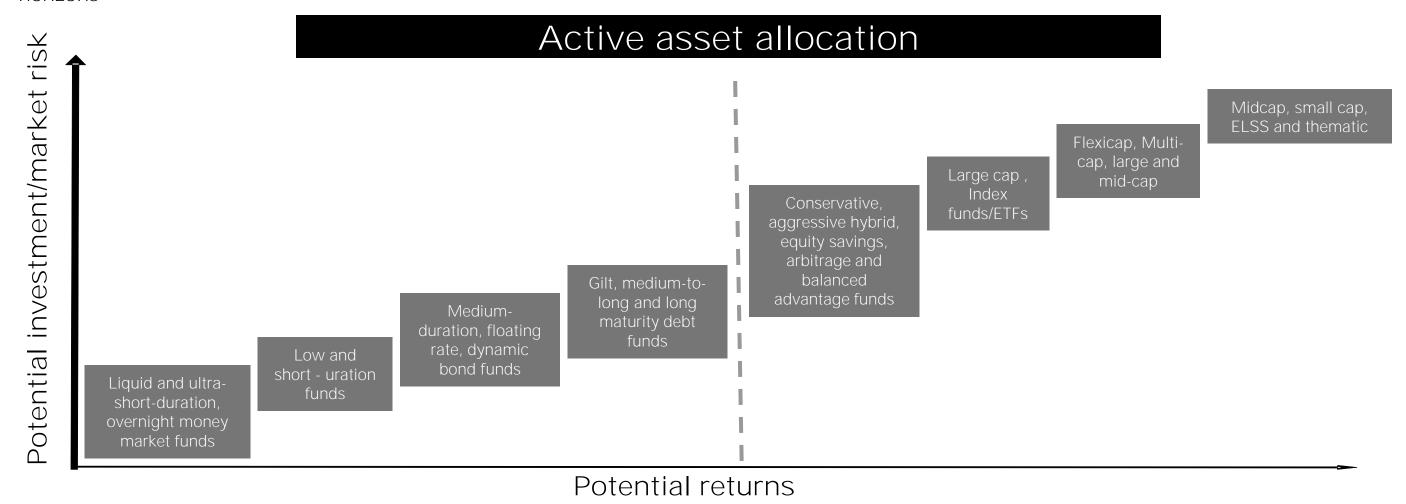


### Seek professional help for asset allocation

- Investors may not have the wherewithal to manage their money and allocate assets across asset classes
- Professional management is a viable option
- Investments can be routed through mutual funds
- Benefits of mutual funds
  - Professional management A dedicated team helps better analyse investment opportunities in the market
  - Research and credit function An independent research and credit function aids investment
  - Focused risk management Imperative to manage inherent risks in asset classes



 Mutual funds offer a variety of funds in each asset class, and investors can choose funds based on their risk-return objectives and time horizons



Note: For debt funds, potential risk involved indicates interest rate risk and is not an indicator of credit risk. Select fund categories are listed in the above chart. Investment horizon given above is only indicative and gives a general idea on an ideal investment period



### Takeaways

## Asset allocation impact

- Reduces volatility
- ♦ Encourages stable investor behaviour and potentially provides better results
- ♦ Rebalancing A key supporting factor

Asset allocation is an excellent tool to address volatility in investment markets



### Disclaimer

An Investor Awareness & Education Initiative

Investors should deal only with Registered Mutual Funds, to be verified on SEBI website under Intermediaries/Market Infrastructure Institutions". Refer to www.assetmanagement.hsbc.co.in for details on completing a one-time KYC (Know Your Customer) process, change of details like address, phone number etc. and change of bank details, etc. For complaints redressal, either visit www.assetmanagement.hsbc.co.in or SEBI's website www.scores.gov.in. Investors may refer to the section on 'Investor Education' on the website of Mutual Fund for the details on all 'Investor Education and Awareness Initiatives' undertaken by the AMC.

#### Disclaimer

This document has been prepared by HSBC Asset Management (India) Private Limited (HSBC) for information purposes only with an intent to provide market overview and should not be construed as an offer or solicitation of an offer for purchase of any of the funds of HSBC Mutual Fund. All information contained in this document (including that sourced from third parties), is obtained from sources, which HSBC/ third party, believes to be reliable but which it has not been independently verified by HSBC/ the third party. Further, HSBC/ the third party makes no guarantee, representation or warranty and accepts no responsibility or liability as to the accuracy or completeness of such information. The information and opinions contained within the document are based upon publicly available information and rates of taxation applicable at the time of publication, which are subject to change from time to time. Expressions of opinion are those of HSBC only and are subject to change without any prior intimation or notice. It does not have regard to specific investment objectives, financial situation and the particular needs of any specific person who may receive this document. Investors should seek financial advice regarding the appropriateness of investing in any securities or investment strategies that may have been discussed or recommended in this report and should understand that the views regarding future prospects may or may not be realized.

This document is intended only for those who access it from within India and approved for distribution in Indian jurisdiction only. Distribution of this document to anyone (including investors, prospective investors or distributors) who are located outside India or foreign nationals residing in India, is strictly prohibited. Neither this document nor the units of HSBC Mutual Fund have been registered under Securities law/Regulations in any foreign jurisdiction. The distribution of this document in certain jurisdictions may be unlawful or restricted or totally prohibited and accordingly, persons who come into possession of this document are required to inform themselves about, and to observe, any such restrictions. If any person chooses to access this document from a jurisdiction other than India, then such person do so at his/her own risk and HSBC and its group companies will not be liable for any breach of local law or regulation that such person commits as a result of doing so.

Mutual Fund investments are subject to market risks, read all scheme related documents carefully.

© Copyright. HSBC Asset Management (India) Private Limited 2023, ALL RIGHTS RESERVED.

HSBC Asset Management (India) Private Limited, 9-11 Floors, NESCO IT Park, Building no. 3, Western Express Highway, Goregaon (East), Mumbai – 400 063, India.

 $Email: investor.line@mutualfunds.hsbc.co.in \mid Website: \underline{www.assetmanagement.hsbc.co.in}$ 



