

## Portfolio Summary as on 03 Nov 2023

### Scheme Names

	Portfolio Details	HSBC Short Duration Fund	HSBC Dynamic Bond Fund	HSBC Medium to Long Duration Fund	HSBC Corporate Bond Fund	HSBC Low Duration Fund	HSBC Money HSB Market Fund		HSBC ernight Fund	HSBC Liquid Fund	HSBC Medium Duration Fund	HSBC Banking and PSU Debt Fund	HSBC Gilt Fund	HSBC Ultra Short Duration Fund	HSBC CRL IBX 50 50 GI SDL Ap28 Indx Fund	CRISIL JUNE 2027 INDEX
	Average Maturity(Months)** (As on OCT 31, 2023) Modified Duration(Months) (As	34.22	83.68	102.38	59.98	20.56	3.91	22.99	0.06	1.31	59.24	29.54	92.15	4.85	49.81	42.6
	on OCT 31, 2023)	28.91	60.1	69.34	47.2	8.38	3.91	18.58	0.06	1.31	32.55	25.47	65.18	4.63	41.58	36.01
	Sovereign, AAA , & P1+ and/or equivalent/TREPS Overnight	100.00%	100.00%	100.00%	100.00%	89.59%	100.00%	53.63%	100.00%	100.00%	77.77%	100.00%	100.00%	100.00%	100.00%	100.00%
	AA+ & AA , and/or equivalent	0.00%	0.00%	0.00%	0.00%	10.41%	0.00%	46.37%	0.00%	0.00%	22.23%	0.00%	0.00%	0.00%	0.00%	0.00%
	AA- and Below	0.00%	0.00%	0.00%	0.00%	0.00%	0.00%	0.00%	0.00%	0.00%	0.00%	0.00%	0.00%	0.00%	0.00%	0.00%
	Unrated papers	0.00%	0.00%	0.00%	0.00%	0.00%	0.00%	0.00%	0.00%	0.00%		0.00%	0.00%	0.00%	0.00%	0.00%
	Unrated BRDS***	0.00%	0.00%	0.00%	0.00%	0.00%	0.00%	0.00%	0.00%	0.00%	0.00%	0.00%	0.00%	0.00%	0.00%	0.00%
	Fixed Deposits	0.00%	0.00%	0.00%	0.00%	0.00%	0.00%	0.00%	0.00%	0.00%	0.00%	0.00%	0.00%	0.00%	0.00%	0.00%
	Cash, TREPS & Repo	2.97%	3.36%	9.40%	2.60%	1.00%	3.96%	25.51%	92.42%	5.81%	4.65%	0.88%	0.51%	2.97%	0.94%	1.15%
	Overnight Maturity <sup>\$\$</sup>	0.00%	0.00%	0.00%	0.00%	0.00%	0.00%	0.00%	0.00%	0.26%	0.00%	0.00%	0.00%	0.00%	0.00%	0.00%
	Net Current Assets	3.35%	2.17%	1.33%	2.72%	2.19%	0.11%	1.92%	-0.04%	0.13%	2.71%	3.17%	1.44%	2.06%	1.46%	2.52%
	Bonds & NCDs	52.28%	34.23%	5.61%	74.44%	54.13%	0.00%	61.85%	0.00%	0.00%	49.51%	73.71%	0.00%	25.60%	0.00%	0.00%
Asset Type	Securitized Debt	0.41%	0.00%	0.00%	0.00%	0.00%	0.00%	0.00%	0.00%	0.00%	8.47%	0.00%	0.00%	0.00%	0.00%	0.00%
	Fixed Deposits	0.00%	0.00%	0.00%	0.00%	0.00%	0.00%	0.00%	0.00%	0.00%		0.00%		0.00%	0.00%	
	Dated G-Secs	40.99%	60.24%	83.66%	20.24%	14.52%	0.00%	10.72%	0.00%	0.00%	34.66%	22.24%	98.05%	4.07%	97.60%	96.33%
	Money Market Assets & T-Bills	0.00%	0.00%	0.00%	0.00%	28.16%	95.93%	0.00%	7.62%	93.80%	0.00%	0.00%	0.00%	65.30%	0.00%	0.00%
Maturity **	Upto 30 days	6.32%	5.53%	10.72%	5.32%	12.76%	4.07%	27.44%	100.00%	40.04%	7.37%	4.05%	1.95%	5.03%	2.40%	3.67%
	More Than 30 days	93.68%	94.47%	89.28%	94.68%	87.24%	95.93%	72.56%	0.00%	59.96%	92.63%	95.95%	98.05%	94.97%	97.60%	96.33%
	Yield to Maturity (YTM) (As on OCT 31, 2023)	7.66%	7.57%	7.51%	7.64%	7.74%	7.39%	7.99%	6.76%	7.19%	8.12%	7.66%	7.50%	7.44%	7.64%	
	Exit Load <sup>\$</sup>	Nil	Nil	Nil S	Refer the Section for Exit Load	Nil	Nil Refe for E	er the Section xit Load	Nil <sup>R</sup> fo	Refer the Section or Exit Load	Nil	Nil	Nil	Nil	Nil	Nil
	Regular Plan^	0.75%	0.76%	1.91%	0.63%	0.64%	0.55%	1.68%	0.20%	0.22%	1.10%	0.61%	1.70%	0.48%	0.43%	
	Direct Plan <sup>^</sup>	0.27%	0.29%	0.68%	0.29% Excludes	0.25%	0.25%	0.86%	0.10%	0.12%	0.40%	0.23%	0.48%	0.22%	0.23%	0.17%
Month End Total Expenses ratios Annualized (As on SEP 30, 2023)		of 0.03% on Direct Plan and 0.03% on Begular Plan of	Anagement Fees of 0.02% on Direct Plan nd 0.02% on Regular Plan of Total Net Assets	Excludes GST on C Management Fees of M 0.09% on Direct Plan F and 0.09% on Regular of Plan of Total Net A Assets F	GST on Management Mana	Management Fees M of 0.03% on Direct 0 Plan and 0.03% on a Regular Plan of R	Excludes GST on ^ Exc lanagement Fees of Mana .03% on Direct Plan 0.12% nd 0.03% on and 0 egular Plan of Total Plan et Assets Asse	on ligement Fees of 6 on Direct Plan 0.12% on Regular of Total Net	es of 0.00% on ot Plan and D% on Regular n of Total Net	f 0.00% on Direct Plan and 0.00% on Regular Plan of	of 0.05% on Direct Plan and 0.05% on Regular Plan of	of 0.03% on Direct Plan and 0.03% on Regular Plan of	of 0.06% on Direct	Management Fees of M 0.03% on Direct Plan and 0 0.03% on Regular Plan of 0	Management Fees of 0.03% on Direct Plan and 0.03% on Regular Plan of	^ Excludes GST on Management Fees of 0.02% on Direct Plan and 0.02% on Regular Plan of Total Net Assets
Prodouct Labeling					t labeling refer Pa	ige No 2										
** indicates interest reset months in	case of floating rate instruments															

\*\* indicates interest reset months in case of floating rate instruments

\*\*\* BRDS with full recourse, hence bank risk

<sup>\$</sup> Effective from March 1, 2013 for prospective investments.

<sup>\$\$</sup> All instruments maturing on the next business day.

\$ Exit Load shall be applicable on prospective basis if switched out / redeemed within 7 Calendar Days (Effective 20 Oct 2019)

Investor exit on (Calender Day)	Day 1	Day 2	Day 3	Day 4	Day 5	Day 6	Day 7
Exit Load as a % of redemption proceedes	0.0070%	0.0065%	0.0060%	0.0055%	0.0050%	0.0045%	0.0000%

HSBC Corporate Bond Fund > If the amount sought to be redeemed or switched out on or before 3 months from the date of allotment - 0.5%

> If the amount sought to be redeemed or switched out is invested for a period of more than 3 months from the date of allotment 🛛 Nil

HSBC Credit Risk Fund >Units redeemed or switched out are upto 10% of the units purchased or switched in ("the limit") within 2 years from the date of allotment – Nil

> Units redeemed or switched out are over and above the limit within 1 year from the date of allotment –3%.

>Units redeemed or switched on or after 1 year upto 2 years from the date of

allotment –2%.

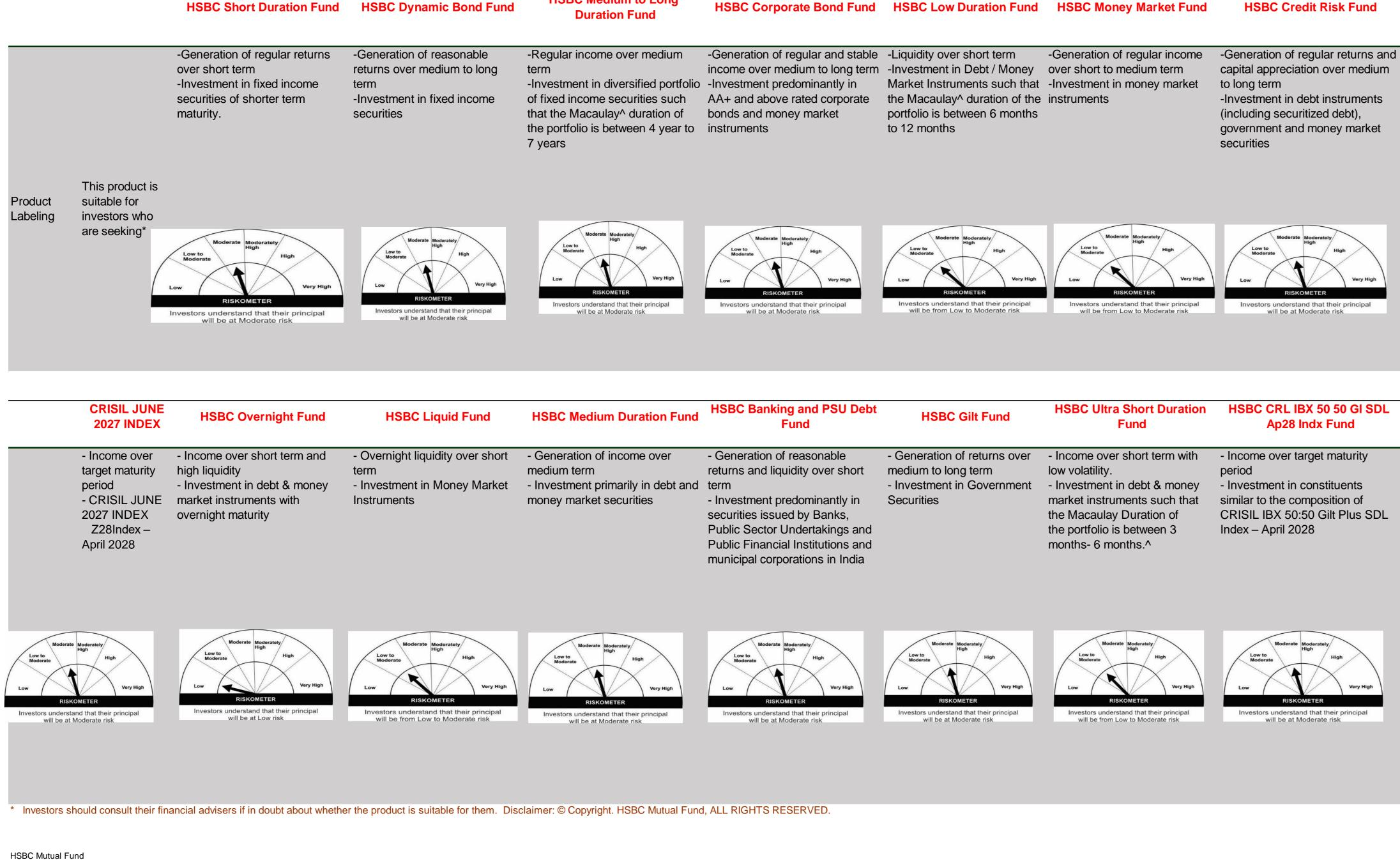
>Units redeemed or switched on or after 2 years from the date of allotment –Nil.

### Release Date : Oct 2023

[]



Scheme Names



\* Investors should consult their financial advisers if in doubt about whether the product is suitable for them. Disclaimer: © Copyright. HSBC Mutual Fund, ALL RIGHTS RESERVED. The above information is for illustrative purpose only and it should not be considered as investment research, investment recommendation or advice to any reader of this content to buy or sell investments. Various index and their constituents and other companies discussed in this document are for illustrative purpose only for explaining the concepts stated in this presentation and it should not be considered as investment research, investment recommendation or advice to any reader of this content to buy or sell investments. This document has been prepared by HSBC Asset Management (India) Private Limited (HSBC) for information purposes only with an intent to provide market overview and should not be construed as an offer or solicitation of an offer for purchase of any of the funds of HSBC Mutual Fund. All information contained in this document (including that sourced from third parties), is obtained from sources, which HSBC/ third party, believes to be reliable but which it has not been independently verified by HSBC/ the third party and accepts no responsibility or liability as to the accuracy or completeness of such information. The information and opinions contained within the document are based upon publicly available information and rates of taxation applicable at the time of publication, which are subject to change without any prior intimation or notice. It does not have regard to specific investment objectives, financial situation and the particular needs of any specific person who may receive this document. Investors should seek financial advice regarding the appropriateness of investing in any securities or investment strategies that may have been discussed or recommended in this report and should understand that the views regarding future prospects may or may not be realized. Neither this document nor the units of HSBC Mutual Fund have been registered in any jurisdiction. The distribution of this document in certain jurisdictions may be restricted or totally prohibited and accordingly, persons who come into possession of this document are required to inform themselves about, and to observe, any such restrictions. This document is intended only for those who access it from within India and approved for distribution in Indian jurisdiction only. Distributors) who are located outside India or foreign nationals residing in India, is strictly prohibited. Neither this document nor the units of HSBC Mutual Fund have been registered under Securities law/Regulations in any foreign jurisdiction. The distribution of this document in certain jurisdictions may be unlawful or restricted or totally prohibited and accordingly, persons who come into possession of this document are required to inform themselves about, and to observe, any such restrictions. If any person chooses to access this document from a jurisdiction other than India, then such person do so at his/her own risk and HSBC and its group companies will not be liable for any breach of local law or regulation that such person commits as a result of doing so. Mutual Fund investments are subject to market risks, read all scheme related documents carefully. © Copyright. HSBC Mutual Fund, ALL RIGHTS RESERVED. HSBC Mutual Fund, 9-11 Floors, NESCO IT Park, Building no. 3, Western Express Highway, Goregaon (East), Mumbai – 400 063, India. Email: investor.line@mutualfunds.hsbc.co.in | Website: www.assetmanagement.hsbc.co.in

"Please note that the above risk-o-meter is as per the product labelling of the scheme available as on the date of this communication/ disclosure. As per SEBI circular dated October 05, 2020 on product labelling (as amended from time to time), risk-o-meter will be calculated on a monthly basis based on the risk value of the scheme portfolio based on the methodology specified by SEBI in the above stated circular. The AMC shall disclose the risk-o-meter along with portfolio disclosure for all their schemes on their respective website and on AMFI website within 10 days from the close of each month. Any change in risk-o-meter shall be communicated by way of Notice cum Addendum and by way of an e-mail or SMS to unitholders of that particular scheme."

Mutual Fund investments are subject to market risks, read all scheme related documents carefully.

# HSBC Medium to Long

-Investment in diversified portfolio -Investment predominantly in of fixed income securities such AA+ and above rated corporate that the Macaulay<sup>^</sup> duration of bonds and money market the portfolio is between 4 year to instruments

income over medium to long term -Investment in Debt / Money over short to medium term portfolio is between 6 months to 12 months

### HSBC Corporate Bond Fund HSBC Low Duration Fund HSBC Money Market Fund

Market Instruments such that -Investment in money market the Macaulay<sup>^</sup> duration of the instruments

Moderate Moderately High

RISKOMETER

Investors understand that their principal

will be from Low to Moderate risk

High

Low to Moderate

to long term securities









### HSBC Ultra Short Duration HSBC CRL IBX 50 50 GI SDL Ap28 Indx Fund

### HSBC Banking and PSU Debt Fund

- Generation of reasonable returns and liquidity over short - Investment predominantly in Securities

securities issued by Banks, Public Sector Undertakings and Public Financial Institutions and municipal corporations in India



medium to long term

## Fund

- Generation of returns over - Income over short term with - Income over target maturity low volatility. - Investment in Government - Investment in debt & money - Investment in constituents market instruments such that the Macaulay Duration of the portfolio is between 3 months- 6 months.^

period Index – April 2028



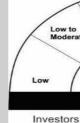
Investors understand that their principal will be at Moderate risk







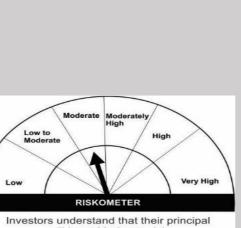
will be from Low to Moderate risk



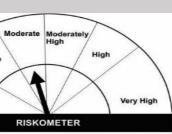
PUBLIC

### HSBC Credit Risk Fund

capital appreciation over medium -Investment in debt instruments



similar to the composition of CRISIL IBX 50:50 Gilt Plus SDL



Investors understand that their principal will be at Moderate risk

RISKOMETER

will be at Moderate risk

(including securitized debt), government and money market