Why stop at one

# Invest in HSBC Multi Cap Fund

(An open ended equity scheme investing across large cap, mid cap, small cap stocks)

July 2024



when you can aim to win them all?

### The fund's Investment approach

- Aim to provide long-term capital growth through a dynamically managed portfolio across Small, Mid and Large Cap stocks
- The market capitalisation allocation of assets will be a minimum 25% each in Small, Mid and Large Cap stocks

#### Bottom-up stock picking is rewarding across cycles

- Various phases of the economic cycle throw up diverse stock picking opportunities
- In a growing economy, some companies may exhibit growth and earnings visibility irrespective of the business cycle
- Business cycles and macros driving them can be directional indicators but ultimately stock selection can have the potential of long term returns

#### Strong franchises thrive in bad macros

- Bad macro-economic conditions are a blessing for good franchises
- For e.g. rising cost of inputs forces weaker players in an industry to close capacity. This helps stronger / organized players to gain market share and dominate the industry
- Consumer staples companies do well generally in a high inflation environment. Similarly, rising crude prices have helped Paint companies even as their input prices have risen multifold
- Adverse NPA cycle has hurt weak PSU banks, curtailing their ability to lend, thereby enabling NBFCs and private banks to garner market share and strengthen their franchise further

## **Key Facts**

Fund Manager	Venugopal Manghat, Gautam Bhupal®, Kapil Punjabi and Sonal Gupta#
Benchmark <sup>1</sup>	NIFTY 500 Multicap 50:25:25 TRI
Inception Date	30 Jan 2023
AUM <sup>&amp;</sup>	Rs. 3,560.58 cr.

Fund Manager - Venugopal Manghat Effective 30 Jan 2023. Total Schemes Managed - 7; Fund Manager - Gautam Bhupal Effective 01 Apr 2024. Total Schemes Managed -

13; Fund Manager - Sonal Gupta Effective 30 Jan 2023. Total Schemes Managed - 19; Fund Manager - Kapil Lal Punjabi Effective 30 Jan 2023. Total Schemes Managed - 17

#### Lump Sum Investment Performance

	1 Year		3 Year		5 Year		Since Inception		Since Date
Fund / Benchmark (Value of Rs 10,000 invested)	Amount (Rs)	Returns (%)	Amount (Rs)	Returns (%)	Amount (Rs)	Returns (%)	Amount (Rs)	Returns (%)	
HSBC Multi Cap Fund_ Regular Plan	~ 15952	59.72	NA	NA	NA	NA	18145	52.54	
Scheme Benchmark (NIFTY 500 Multicap 50:25:25 TRI)	14581	45.97	NA	NA	NA	NA	16521	42.73	30-Jan-2023
Additional Benchmark (Nifty 50 TRI)	12666	26.74	NA	NA	NA	NA	13846	25.94	

Past performance may or may not be sustained in the future and is not indicative of future results. The performance details provided herein are of Regular Plan - Growth Option. Returns on ₹10,000 are point-to-point returns for the specific time period, invested at the start of the period. The returns for the respective periods are provided as on last available NAV of June 2024 for the respective schemes. Returns for 1 year and above are Compounded Annualized. Returns for less than 1 year is Simple Annualized. Load is not taken into consideration for computation of performance. Different plans shall have a different expense structure. The expenses of the Direct Plan under the Scheme will be lower to the extent of the distribution expenses' / commission charged to the Regular Plan.

As per clause 5.9.1 of the SEBI Master Circular dated Jun 27, 2024, the scheme returns vis-à-vis the benchmark return (Total Return Index) shall be disclosed are provided from the date of allotment of units.

Post merger performance of the surviving scheme, arising out of merger of schemes with similar features, is computed as per the provisions of clause 13.4 of the SEBI Master Circular dated Jun 27, 2024, on Disclosure of Performance of Schemes post-merger using the weighted average performance of both transferor and transferoe schemes. In other cases, performance is computed using the Applicable NAV of the surviving/continuing schemes. ~~ Face value Rs 10.

Returns for Equity & FOF schemes has been calculated as on last business day NAV provided as on 28 June 2024.

#### SIP Performance - HSBC Multi Cap Fund - Regular Plan

Scheme Name & Benchmarks	1 Year	3 Years	5 Years	Since Inception	Inception Date
Total amount invested (₹)	120000	NA	NA	170000	
Market Value as on June 28, 2024 (₹)	1,55,475	NA	NA	2,44,071	
Scheme Returns (%)	59.98	NA	NA	59.10	
NIFTY 500 Multicap 50:25:25 TRI - Scheme Benchmark (₹)	1,48,856	NA	NA	2,29,791	30-Jan-2023
NIFTY 500 Multicap 50:25:25 TRI - Scheme Benchmark Returns (%)	48.17	NA	NA	47.70	
Nifty 50 TRI - Additional Benchmark (₹)	1,39,257	NA	NA	2,07,588	
Nifty 50 TRI - Additional Benchmark Returns (%)	31.52	NA	NA	29.97	

Past performance may or may not be sustained in the future and is not indicative of future results. For SIP returns, monthly investment of Rs. 10,000/- invested on the 1st day of every month has been considered. SIP Return are calculated on XIRR basis. IDCW are assumed to be reinvested and bonus is adjusted. Load is not taken into consideration.

Sonal Gupta is dedicated fund manager for investments in foreign securities by all the schemes of HSBC Mutual Fund.

Source: HSBC Mutual Fund, data as on 30 June 2024

Click here: https://www.assetmanagement.hsbc.co.in/assets/documents/mutual-funds/en/4d67fb52-1c9a-4112-a0a9-45ab028c7604/performance-equity-hybrid-debt-global-funds-july-2024.pdf to check other funds performance managed by the Fund Manager

#### Reach us 1800 200 2434

#### www.assetmanagement.hsbc.co.in

#### Data as Data as on 30 June 2024.

<sup>1</sup>As per clause 1.9 of the SEBI Master Circular dated **Jun 27**, **2024**, on 'Guiding Principles for bringing uniformity in Benchmarks of Mutual Fund Schemes' has introduced two-tiered structure for benchmarking of certain categories of schemes. Accordingly, the benchmark has been classified as Tier 1 benchmark effective from 01 December 2021. <sup>a</sup>For disclosure of quarterly AUM/AAUM and AUM by geography, please visit our website: https://www.assetmanagement.hsbc.co.in/en/mutual-funds/investor-resources/information- library#&accordion1446811090=4

Note: The sector(s)/stock(s)/issuer(s) mentioned in this document do not constitute any research report nor it should be considered as an investment recommendation or advice to any reader of this content to buy or sell any stocks / investments. The Fund/portfolio may or may not have any existing / future position in these sector(s)/stock(s)/issuer(s).

Source - HSBC Mutual Fund, Data as of 30 June 2024. Past performance may or may not be sustained in the future and is not indicative of future results

#### HSBC Multi Cap Fund

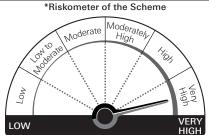
(An open ended equity scheme investing across large cap, mid cap,

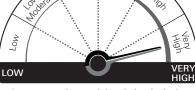
#### This product is suitable for investors who are seeking\*:

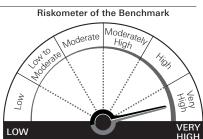
- To create wealth over long-term
- Investment predominantly in equity and equity related securities across market capitalization.

\*Investors should consult their financial advisers if in doubt about whether the product is suitable for them.

(Benchmark: NIFTY 500 Multicap 50:25:25 TRI)







Follow us on **f** in **(X) D (0)** 

Investors understand that their principal will be at Very High risk

Note on Risk-o-meters: Riskometer is as on 30 June 2024, Any change in risk-o-meter shall be communicated by way of Notice cum Addendum and by way of an e-mail or SMS to unitholders of that particular scheme

Past performance may or may not be sustained in the future and is not indicative of future results. Source: HSBC Mutual Fund, data as on 30 June 2024 Past performance may or may not be sustained in the future and is not indicative of future results. Source: HSBC Mutual Fund, data as on 30 June 2024 Investors are requested to note that as per SEBI (Mutual Funds) Regulations, 1996 and guidelines issued thereunder, HSBC AMC, its employees and/or empaneled distributors/agents are forbidden from guaranteeing/promising/assuring/predicting any returns or future performances of the schemes of HSBC Mutual Fund. Hence please do not rely upon any such statements/commitments. If you come across any such practices, please register a complaint via email at investor.line@mutualfunds.hsbc.co.in. Disclaimer: This document has been prepared by HSBC Asset Management (India) Private Limited (HSBC) for information purposes only and should not be construed as i) an offer or recommendation to buy or sell securities, commodities, currencies or other investments referred to herein; or ii) an offer to sell or a solicitation or an offer for purchase of any of the funds of HSBC Mutual Fund; or iii) an investment research or investment advice. It does not have regard to specific investment objectives, financial situation and the particular needs of any specific person who may receive this document. Investors should seek personal and independent advice regarding the appropriateness of investing in any of the funds, securities, other investment or investment strategies that may have been discussed or referred herein and should understand that the views regarding future prospects may or may not be realized. In no event shall HSBC Mutual Fund/HSBC Asset management (India) Private Limited and / or its affiliates or any of their directors, trustees, officers and employees be liable for any direct, indirect, special, incidental or consequential damages arising out of the use of information / opinion herein.

This document is intended only for those who access it from within India and approved for distribution in Indian jurisdiction only. Distribution of this document to anyone including investors, prospective investors or distributors) who are located outside India or foreign nationals residing in India, is strictly prohibited. Neither this document nor the units of HSBC Mutual Fund have been registered under Securities law/Regulations in any foreign jurisdiction. The distribution of this document in certain jurisdictions may be unlawful or restricted or totally prohibited and accordingly, persons who come into possession of this document are required to inform themselves about, and to observe, any such restrictions. If any person chooses to access this document from a jurisdiction other than India, then such person do so at his/her own risk and HSBC and its group companies will not be liable for any breach of local law or regulation that such person commits as a result of doing so.

© Copyright. HSBC Asset Management (India) Private Limited 2024, ALL RIGHTS RESERVED.

HSBC Mutual Fund, 9-11th Floor, NESCO - IT Park Bldg. 3, Nesco Complex, Western Express Highway, Goregaon East, Mumbai 400063. Maharashtra. GST - 27AABCH0007N1ZS, Email: investor.line@mutualfunds.hsbc.co.in | Website: www.assetmanagement.hsbc.co/in