

Product Note

HSBC Medium Duration Fund (HMDF) (Erstwhile L&T Resurgent India Bond Fund)

Medium Duration Fund - An open ended medium term debt scheme investing in instruments such that the Macaulay duration of the portfolio is between 3 years to 4 years (for details on Macaulay's Duration please refer to no. 9). A relatively high interest rate risk and moderate credit risk.

March 2023

Fund Category	Fund Manager	Benchmark ^{1, 2}	Inception Date	AUM
Medium Duration	Shriram Ramanathan and Kapil Lal Punjabi	NIFTY Medium Duration Debt Index B-III	2 Feb 2015	Rs. 643.42 Cr

Quantitative Data			
Average Maturity	3.92 year		
Modified Duration	2.99 year		
Macaulay Duration [^]	3.13 year		
Yield to Maturity	8.20%		

Minimum Investment						
Lumpsum `5,000	SIP `500	Additional Purchase s`1,000				
Exit Load / Entry Load						
NIL						

Why HSBC Medium Duration Fund?

- Creating alpha by identifying pockets of value propositions, vis-à-vis yield curve steepness, attractive carry opportunities, elevated credit spreads, etc.
- Rigorous credit selection process to ensure good portfolio quality; Latest rating actions are stable/upward on the entire portfolio; Nil downgrades
- · Demonstrated ability to strategically manage Duration in periods of volatile interest rates
- With interest rates consolidating at a higher level, a strategy combining a prudent mix of strategic Duration calls and Accrual product is well suited for investors with 3 year horizon
- Currently offers 50-60 bps over plain vanilla AAA bond funds, driven by niche positioning

Fund Strategy

- Aims at delivering yield pick up through judicious exposure to high quality/relatively less liquid space, while keeping adequate liquidity
- 80-85% of the portfolio in AAA or equivalent securities; Nil exposure to AA- and below rated names
- Almost 40% of portfolio exposure to Cash and G-Sec; adequate fire power available given the high proportion of G-Sec in the
 portfolio, to opportunistically evaluate deals with good yield pick up
- Strategic duration management in an Accrual product
- Took a strategic underweight Duration call in Feb 2021 basis the evolving macro-economic conditions and continued with the
 underweight positioning through the rising interest rate environment. Recently increased Duration of the portfolio to above 3,
 reversing the underweight positioning

The fund had changes to its fundamental attributes as per the notice published on 15 Oct '22. For more details visit our website page - https://www.assetmanagement.hsbc.co.in/en/mutual-funds/acquisition-of-lt-mutual-fund.

¹ SEBI vide its circular no. SEBI/HO/IMD/IMD/IMD-II DF3/P/CIR/2021/652 dated October 27, 2021, on 'Guiding Principles for bringing uniformity in Benchmarks of Mutual Fund Schemes' has introduced two-tiered structure for benchmarking of certain categories of schemes. Accordingly, the benchmark has been classified as Tier 1 benchmark. Furthermore, the same is effective from 01 December 2021 ² Fund's benchmark has changed with effect from April 01, 2022. Fund strategy as at Jan '23. Data as on 28 Feb 2023

Portfolio

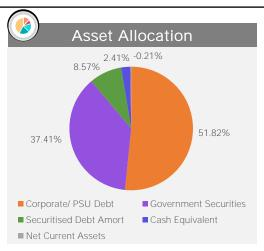
Issuer	Rating	% to Net Assets
Corporate/ PSU Debt		
Corporate Bonds / Debentures		51.82%
ONGC Petro Additions Limited (Letter of comfort from Oil & Natural Gas Corporation Limited)	ICRA AAA (CE)	7.51%
NIIF Infrastructure Finance Limited	ICRA AAA	6.83%
Tata power Company Limited	IND AA	4.89%
Oriental Nagpur Betul Highway Limited (Nhai Annuity Receivables)	CRISIL AAA	4.75%
Embassy Office Parks REIT	CRISIL AAA	4.64%
Patel Knr Heavy Infrastructures Limited (Nhai Annuity Receivables)	CARE AA+	4.47%
Sikka Ports & Terminals Limited (Mukesh Ambani group)	CRISIL AAA	3.96%
Bharti Telecom Limited	CRISIL AA+	3.96%
IIFL Home Finance Limited	ICRA AA	3.27%
Shriram Finance Limited (Erstwhile Shriram Transport Finance Company Limited)	CRISIL AA+	2.52%
Yarrow Infrastructure Pvt Limited (Vector green energy sponsored co-obligor structure)	IND AAA (CE)	2.16%
Vector Green Prayagraj Solar Pvt Limited (Vector green energy sponsored co-obligor structure)	IND AAA (CE)	0.80%
Malwa Solar Power Generation Pvt Limited (Vector green energy sponsored co-obligor structure)	IND AAA (CE)	0.68%
Sepset Constructions Pvt Limited (Vector green energy sponsored co-obligor structure)	IND AAA (CE)	0.68%
Power Finance Corporation Limited	CRISIL AAA	0.48%
Priapus Infrastructure Pvt Limited (Vector green energy sponsored co-obligor structure)	IND AAA (CE)	0.11%
Citra Real Estate Limited (Vector green energy sponsored co-obligor structure)	IND AAA (CE)	0.11%
Securitised Debt Amort		8.57%
First Business Receivables Trust (Backed by receivables from Reliance Industries, Reliance Retail, Reliance Jio)	CRISIL AAA(SO)	8.57%
Government Securities		37.41%
7.38% GOI 20JUN2027	SOVEREIGN	18.10%
7.26% GOI 22AUG2032	SOVEREIGN	16.13%
7.54% GOVERNMENT OF INDIA 23MAY2036 GSEC	SOVEREIGN	3.18%
Cash Equivalent		2.20%
TREPS*		2.41%
Net Current Assets		-0.21%
Total Net Assets as on 28-FEBRUARY-2023		100.00%

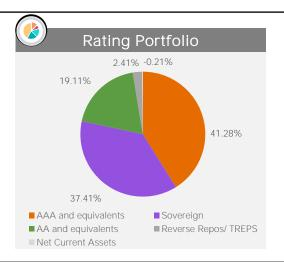
^{*}TREPS: Tri-Party Repo

Investment Objective

To seek to generate income by investing primarily in debt and money market securities. There is no assurance that the objective of the Scheme will be realised and the Scheme does not assure or guarantee any returns.

Source: HSBC Asset Management India, data as at 28 Feb 2023





HSBC Medium Duration Fund (Erstwhile L&T Resurgent India Bond Fund)



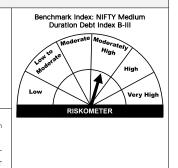
Investors understand that their principal will be at Moderate risk

Medium Duration Fund - An open ended medium term debt scheme investing in instruments such that the Macaulay duration of the portfolio is between 3 years to 4 years (for details on Macaulay's Duration please refer to the SID under the section "Asset Allocation Pattern"). A relatively high interest rate risk and moderate credit risk.

This product is suitable for investors who are seeking*:

- · Generation of income over medium term
- · Investment primarily in debt and money market securities
- * Investors should consult their financial advisers if in doubt about whether the product is suitable for them.
 ^ The Macaulay duration is the weighted average term to maturity of the cash flows from a bond. The weight of each cash flow is determined by dividing the present value of the cash flow by the price.

Note on Risk-o-meters: Riskometer is as on 28 Feb 2023, Any change in risk-o-meter shall be communicated by way of Notice cum Addendum and by way of an e-mail or SMS to unitholders of that particular scheme



Potential Risk Class (HSBC Medium Duration Fund)					
Credit Risk →			Relatively High		
Interest Rate Risk ↓	Relatively Low (Class A)	Moderate (Class B)	(Class C)		
Relatively Low (Class I)					
Moderate (Class II)					
Relatively High (Class III)		B-III			
A Scheme with Relatively High interest rate risk and Moderate credit risk.					

Note - Sonal Gupta shall be dedicated fund manager for investments in foreign securities by all the schemes of HSBC Mutual Fund.

Past performance is not an indicator of future returns. Source: HSBC Asset Management India, data as at 28 Feb 2023,

Disclaimer: This document has been prepared by HSBC Asset Management (India) Private Limited (HSBC) for information purposes only and should not be construed as i) an offer or recommendation to buy or sell securities, commodities, currencies or other investments referred to herein; or ii) an offer to sell or a solicitation or an offer for purchase of any of the funds of HSBC Mutual Fund; or iii) an investment research or investment advice. It does not have regard to specific investment objectives, financial situation and the particular needs of any specific person who may receive this document. Investors should seek personal and independent advice regarding the appropriateness of investing in any of the funds, securities, other investment or investment strategies that may have been discussed or referred herein and should understand that the views regarding future prospects may or may not be realized. In no event shall HSBC Mutual Fund/HSBC Asset management (India) Private Limited and / or its affiliates or any of their directors, trustees, officers and employees be liable for any direct, indirect, special, incidental or consequential damages arising out of the use of information / opinion herein.

This document is intended only for those who access it from within India and approved for distribution in Indian jurisdiction only. Distribution of this document to anyone (including investors, prospective investors or distributors) who are located outside India or foreign nationals residing in India, is strictly prohibited. Neither this document nor the units of HSBC Mutual Fund have been registered under Securities law/Regulations in any foreign jurisdiction. The distribution of this document in certain jurisdictions may be unlawful or restricted or totally prohibited and accordingly, persons who come into possession of this document are required to inform themselves about, and to observe, any such restrictions. If any person chooses to access this document from a jurisdiction other than India, then such person do so at his/her own risk and HSBC and its group companies will not be liable for any breach of local law or regulation that such person commits as a result of doing so.

© Copyright. HSBC Asset Management (India) Private Limited 2023, ALL RIGHTS RESERVED.

HSBC Mutual Fund, 9-11th Floor, NESCO - IT Park Bldg. 3, Nesco Complex, Western Express Highway, Goregaon East, Mumbai 400063. Maharashtra. GST - 27AABCH0007N1ZS, Email: investor.line@mutualfunds.hsbc.co.in | Website: www.assetmanagement.hsbc.co/in

Mutual fund investments are subject to market risks, read all scheme related documents carefully.