

Product Note

HSBC Corporate Bond Fund (HCBF)

Corporate Bond Fund - An open ended debt scheme predominantly investing in AA+ and above rated corporate bonds. A relatively high interest rate risk and relatively low credit risk.

October 2023

| Fund Category | Fund Manager | Benchmark ^{1, 2} | Inception Date | AUM ^{3&} |
|----------------|---------------------------------------|-------------------------------------|----------------|-----------------------|
| Corporate Bond | Jalpan Shah and Shriram Ramanathan | NIFTY Corporate Bond Index B-III | 31 Mar 1997 | Rs. 6654.89 Cr |

| Quantitative Data | |
|-------------------|-----------|
| Average Maturity | 5.10 year |
| Modified Duration | 3.98 year |
| Macaulay Duration | 4.22 year |
| Yield to Maturity | 7.53% |

| Minimum Investment | | | | | | | |
|--------------------|--------------|----------------------------------|--|--|--|--|--|
| Lumpsum ₹5,000 | SIP ₹ 500 | Additional Purchase ₹1,000 | | | | | |

Why Corporate Bond Fund?

- · The strategy offers the flexibility of an open-ended structure
- Minimal interest rate risk for investors staying in the fund for the entire tenor
- The fund's portfolio would carry a relatively low credit risk by virtue of its focus on investing predominantly in AAA rated credits
- Aims to create a corpus through tax efficient inflation-adjusted returns

Fund Strategy

- HSBC Corporate Bond Fund follows a passive roll-down strategy targeting a maturity of July Sept 2028, with 100% of the
 portfolio invested in AAA Corporate bonds and Government Securities
- The fund endeavors to remain invested in bonds of only AAA rated companies
- The fund aims to generate significant proportion of the total returns in the form of income yield from accrual of high-quality credit

Entry Load*: Not Applicable, Exit Load: If the amount sought to be redeemed or switched out on or before 3 months from the date of allotment:0.50%. If the amount sought to be redeemed or switched out is invested for a period of more than 3 months from the date of allotment: Nil Month End Total Expenses Ratios (Annualized)⁴ – Regular⁵: 0.63%, Direct: 0.29%

Note: The sector(s)/stock(s)/issuer(s) mentioned in this document do not constitute any research report nor it should be considered as an investment research, investment recommendation or advice to any reader of this content to buy or sell any stocks / investments. The Fund/portfolio may or may not have any existing / future position in these sector(s)/stock(s)/issuer(s).

Source – HSBC Mutual Fund, Data as of 30 September 2023. Past performance may or may not be sustained in the future and is not indicative of future results.

PUBLIC

¹As per clause 1.9 of the SEBI Master Circular dated May 19, 2023, on 'Guiding Principles for bringing uniformity in Benchmarks of Mutual Fund Schemes' has introduced two-tiered structure for benchmarking of certain categories of schemes. Accordingly, the benchmark has been classified as Tier 1 benchmark effective from 01 December 2021. ² Fund's benchmark has changed with effect from April 01, 2022. Data as on 30 September 2023

³ AUM is as on 30 September 2023

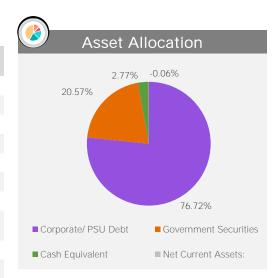
⁴TER Annualized TER including GST on Investment Management Fees

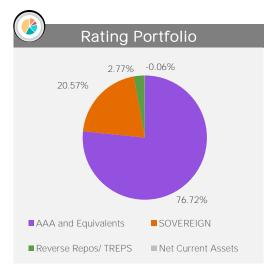
⁵ Continuing plans

[&]For disclosure of quarterly AUM/AAUM and AUM by geography, please visit our website: https://www.assetmanagement.hsbc.co.in/en/mutual-funds/investor-resources/information-library#&accordion1446811090=4

Portfolio

| Issuer | Rating | % to Net Assets |
|---|--------------------------|--------------------|
| Corporate Bonds / Debentures | | 76.72% |
| National Highways Authority of India | CRISIL AAA | 8.75% |
| Indian Railway Finance Corporation Limited | CRISIL AAA | 8.58% |
| HDFC Bank Limited | CRISIL AAA | 7.99% |
| NTPC Limited | CRISIL AAA | 7.77% |
| Power Grid Corporation of India Limited | CRISIL AAA | 6.77% |
| Rec Limited | CRISIL AAA | 6.18% |
| National Bank for Agriculture & Rural Development | ICRA AAA / CRISIL AAA | 8.49% |
| Indian Oil Corporation Limited | CRISIL AAA | 4.90% |
| ICICI Bank Limited | CARE AAA | 4.54% |
| Housing and Urban Development Corporation Limited | CARE AAA / ICRA AAA | 4.82% |
| Power Finance Corporation Limited | CRISIL AAA | 2.38% |
| Export Import Bank of India | CRISIL AAA | 2.36% |
| Kotak Mahindra Bank Limited | CRISIL AAA | 1.60% |
| Nuclear Power Corporation Of India Limited | CRISIL AAA | 0.93% |
| Food Corporation of India Limited | CRISIL AAA (CE) | 0.50% |
| NHPC Limited | CARE AAA | 0.16% |
| Government Securities | | 20.57% |
| 7.38% GOI 20JUN2027 | SOVEREIGN | 10.40% |
| 7.17% GOI 8JAN28 | SOVEREIGN | 6.06% |
| 7.06% GOI 10APR28 | SOVEREIGN | 1.54% |
| 7.26% GS 2029 | SOVEREIGN | 0.99% |
| 6.79% GOI 15MAY2027 | SOVEREIGN | 0.84% |
| 6.47% MAHARASHTRA 210CT2028 SDL | SOVEREIGN | 0.74% |
| Cash Equivalent | | 2.71% |
| TREPS* | | 2.77% |
| Net Current Assets: | | -0.06% |
| Total Net Assets as on 30-September-2023 | | 100.00% |





^{*}TREPS: Tri-Party Repo

Investment Objective

To generate regular return by investing predominantly in AA+ and above rated debt and money market instruments. There is no assurance that the objective of the Scheme will be realised and the Scheme does not assure or guarantee any returns.

Fund Manager - Jalpan Shah Effective 03 Apr 2017. Total Schemes Managed - 6

Fund Manager - Shriram Ramanathan Effective 30 Jun 2014. Total Schemes Managed - 11

| Lump Sum Investment Performance | | | | | | Inception | | | |
|--|--------------|---------------|--------------|---------------|--------------|---------------|-----------------|---------------|------|
| Fund / Benchmark | 1 Year | | 3 Years | | 5 Years | | Since Inception | | Date |
| (Value of Rs 10,000 invested) | Amount in Rs | PTP Returns % | Amount in Rs | PTP Returns % | Amount in Rs | PTP Returns % | Amount in Rs | PTP Returns % | |
| HSBC Corporate Bond Fund - Regular Plan ⁴ | 10690 | 6.92 | 11456 | 4.64 | 14664 | 7.95 | 63623 | 7.23 | 31 |
| Scheme Benchmark (NIFTY Corporate Bond Index B-III) | 10763 | 7.65 | 11971 | 6.19 | 14567 | 7.80 | NA | NA | -Mar |
| Additional Benchmark (CRISIL 10 year Gilt Index) | 10807 | 8.10 | 11014 | 3.27 | 13805 | 6.65 | NA | NA | .97 |

PTP returns – Point to Point returns. | Past performance may or may not be sustained in the future and is not indicative of future results. The performance details provided herein are of Regular Plan - Growth Option. Returns on ₹10,000 are point-to-point returns for the specific time period, invested at the start of the period. The returns for the respective periods are provided as on last available NAV of September 2023 for the respective schemes. Returns for 1 year and above are Compounded Annualized. Returns for less than 1 year is Simple Annualized. Load is not taken into consideration for computation of performance. Different plans shall have a different expense structure. The expenses of the Direct Plan under the Scheme will be lower to the extent of the distribution expenses / commission charged to the Regular Plan.

As per clause 5.9.1 of the SEBI Master Circular dated May 19, 2023, the scheme returns vis-à-vis the benchmark return (Total Return Index) shall be disclosed are provided from the date of allotment of units.

Post merger performance of the surviving scheme, arising out of merger of schemes with similar features, is computed as per the provisions of clause 13.4 of the SEBI Master Circular dated May 19, 2023, on Disclosure of Performance of Schemes post-merger using the weighted average performance of both transferor and transferee schemes. In other cases, performance is computed using the Applicable NAV of the surviving/continuing schemes.

Source: HSBC Mutual Fund, data as on 30 September 2023

<u>Click here</u> to check other funds performance managed by the Fund Manager

Product Label

| Scheme name and Type of scheme | Scheme Risk-o-meter | Benchmark Risk-o-meter | |
|--|--|--|--|
| HSBC Corporate Bond Fund - An open ended debt scheme predominantly investing in AA+ and above rated corporate bonds. A relatively high interest rate risk and relatively low credit risk. This product is suitable for investors who are seeking*: Generation of regular and stable income over medium to long term Investment predominantly in AA+ and above rated corporate bonds and money market instruments. | Noderate Moderately High Low Very High RISKOMETER Investors understand that their principal will be at Moderate risk | Benchmark Index: NIFTY Corporate Bond Index B-III Moderate Moderate High High Very High | |

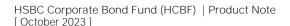
^{*} Investors should consult their financial advisers if in doubt about whether the product is suitable for them.

Note on Risk-o-meters: Riskometer is as on 30 September 2023, Any change in risk-o-meter shall be communicated by way of Notice cum Addendum and by way of an e-mail or SMS to unitholders of that particular scheme

| Potential Risk Class (HSBC Corporate Bond Fund) | | | | | | |
|--|--------------------------|--------------------|-----------------|--|--|--|
| Credit Risk → | | Moderate (Class B) | Relatively High | | | |
| Interest Rate Risk ↓ | Relatively Low (Class A) | | (Class C) | | | |
| Relatively Low (Class I) | | | | | | |
| Moderate (Class II) | | | | | | |
| Relatively High (Class III) | A-III | | | | | |
| A Schomo with Polativaly High interest rate risk and Low credit risk | | | | | | |

A Scheme with Relatively High interest rate risk and Low credit risk.

Potential Risk Class ('PRC') matrix indicates the maximum interest rate risk (measured by Macaulay Duration of the scheme) and maximum credit risk (measured by Credit Risk Value of the scheme) the fund manager can take in the scheme. PRC matrix classification is done in accordance with and subject to the methodology/guidelines prescribed by SEBI to help investors take informed decision based on the maximum interest rate risk and maximum credit risk the fund manager can take in the scheme, as depicted in the PRC matrix.



Past performance may or may not be sustained in the future and is not indicative of future results. Source: HSBC Mutual Fund, data as on 30 September 2023

Disclaimer: This document has been prepared by HSBC Asset Management (India) Private Limited (HSBC) for information purposes only and should not be construed as i) an offer or recommendation to buy or sell securities, commodities, currencies or other investments referred to herein; or ii) an offer to sell or a solicitation or an offer for purchase of any of the funds of HSBC Mutual Fund; or iii) an investment research or investment advice. It does not have regard to specific investment objectives, financial situation and the particular needs of any specific person who may receive this document. Investors should seek personal and independent advice regarding the appropriateness of investing in any of the funds, securities, other investment or investment strategies that may have been discussed or referred herein and should understand that the views regarding future prospects may or may not be realized. In no event shall HSBC Mutual Fund/HSBC Asset management (India) Private Limited and / or its affiliates or any of their directors, trustees, officers and employees be liable for any direct, indirect, special, incidental or consequential damages arising out of the use of information / opinion herein.

This document is intended only for those who access it from within India and approved for distribution in Indian jurisdiction only. Distribution of this document to anyone (including investors, prospective investors or distributors) who are located outside India or foreign nationals residing in India, is strictly prohibited. Neither this document nor the units of HSBC Mutual Fund have been registered under Securities law/Regulations in any foreign jurisdiction. The distribution of this document in certain jurisdictions may be unlawful or restricted or totally prohibited and accordingly, persons who come into possession of this document are required to inform themselves about, and to observe, any such restrictions. If any person chooses to access this document from a jurisdiction other than India, then such person do so at his/her own risk and HSBC and its group companies will not be liable for any breach of local law or regulation that such person commits as a result of doing so.

© Copyright, HSBC Asset Management (India) Private Limited 2023, ALL RIGHTS RESERVED.

© Copyright. HSBC Asset Management (India) Private Limited 2023, ALL RIGHTS RESERVED.
HSBC Mutual Fund, 9-11th Floor, NESCO - IT Park Bldg. 3, Nesco Complex, Western Express Highway, Goregaon East, Mumbai 400063. Maharashtra.
GST - 27AABCH0007N1ZS, Email: investor.line@mutualfunds.hsbc.co.in | Website: www.assetmanagement.hsbc.co/in