

Product Note

HSBC Gilt Fund (HGIF) (Erstwhile L&T Gilt Fund)

Gilt Fund - An open ended debt scheme investing in government securities across maturity. A relatively high interest rate risk and relatively low credit risk.

August 2023

Fund Category	Fund Manager	Benchmark ^{1, 2}	Inception Date	AUM ³
Gilt Fund	Jalpan Shah and Shriram Ramanathan	Nifty All Duration G- Sec Index	29 Mar 2000	Rs. 222.65 Cr

Quantitative Data				
Average Maturity	3.51 year			
Modified Duration	2.79 year			
Macaulay Duration	2.89 year			
Yield to Maturity	7.03%			

Minimum Investment						
Lumpsum ₹ 5,000	SIP ₹ 500	Additional Purchase ₹1,000				

Why HSBC Gilt Fund?

- The fund aims to generate alpha through active duration management
- Invests predominantly in sovereign instruments and hence has minimal credit risk
- · The fund follows active duration management along with dynamic asset allocation
- The fund is ideal for investors seeking appropriate risk adjusted returns in a volatile interest rate environment.
- In the current scenario where interest rates are nearing the peak in this cycle, there may be opportunities to capture alpha through strategic overweight duration in this fund.

Fund Strategy

- Actively managed fund investing across the yield curve in Govt. Securities and SDLs seeks to generate alpha
- Dynamic duration management endeavour to seize potential upsides when interest rates are expected to soften while also reducing risks in an uncertain environment
- · Investments in a liquid portfolio to enable positioning changes based on evolving scenario.
- Overweight duration through higher allocation in 7-10 year part of the yield curve.

Entry Load: NA, Exit Load:: Nil

Document Date: 14 August 2023

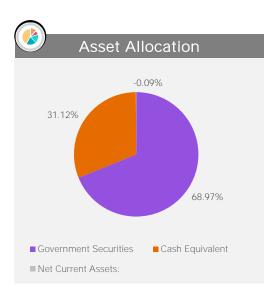
¹As per clause 1.9 of the SEBI Master Circular dated May 19, 2023, on 'Guiding Principles for bringing uniformity in Benchmarks of Mutual Fund Schemes' has introduced two-tiered structure for benchmarking of certain categories of schemes. Accordingly, the benchmark has been classified as Tier 1 benchmark effective from 01 December 2021. ² Fund's benchmark has changed with effect from April 01, 2022. Data as on 31 July 2023

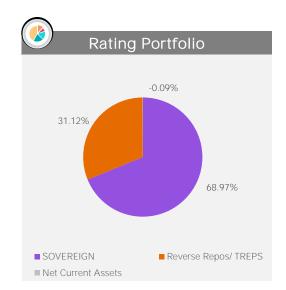
³ AUM is as on 31 July 2023

Portfolio

Issuer	Rating	% to Net Assets
Government Securities		68.97%
7.38% GOI 20JUN2027	SOVEREIGN	45.62%
7.26% GOI 22AUG2032	SOVEREIGN	11.63%
7.10% GOVERNMENT OF INDIA 18APR29	SOVEREIGN	11.41%
6.19% GOI 16SEP34	SOVEREIGN	0.31%
Cash Equivalent		31.03%
TREPS*		31.12%
Net Current Assets:		-0.09%
Total Net Assets as on 31-July-2023		100.00%

*TREPS: Tri-Party Repo





Investment Objective

To generate returns from a portfolio from investments in Government Securities. There is no assurance that the objective of the Scheme will be realised and the Scheme does not assure or guarantee any returns.

Moderate Moderately High Low Very High

Investors understand that their principal will be at Low to Moderate risk

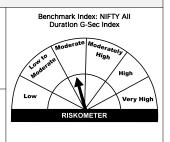
HSBC Gilt Fund (Erstwhile L&T Gilt Fund)

Glit Fund - An open ended debt scheme investing in government securities across maturity. A relatively high interest rate risk and relatively low credit risk.

This product is suitable for investors who are seeking*:

- Generation of returns over medium to long term
- Investment in Government Securities
- * Investors should consult their financial advisers if in doubt about whether the product is suitable for them.

Note on Risk-o-meters: Riskometer is as on 31 July 2023, Any change in risk-o-meter shall be communicated by way of Notice cum Addendum and by way of an e-mail or SMS to unitholders of that particular scheme



Potential Risk Class (HSBC Gilt Fund)							
Credit Risk →	Dolotivoly Low (Class A)	Moderate (Class B)	Relatively High (Class C)				
Interest Rate Risk ↓	Relatively Low (Class A)						
Relatively Low (Class I)							
Moderate (Class II)							
Relatively High (Class III)	A-III						
A Scheme with Relatively High interest rate risk and Low credit risk.							

Potential Risk Class ('PRC') matrix indicates the maximum interest rate risk (measured by Macaulay Duration of the scheme) and maximum credit risk (measured by Credit Risk Value of the scheme) the fund manager can take in the scheme. PRC matrix classification is done in accordance with and subject to the methodology/guidelines prescribed by SEBI to help investors take informed decision based on the maximum interest rate risk and maximum credit risk the fund manager can take in the scheme, as depicted in the PRC matrix.

Past performance is not an indicator of future returns. Source: HSBC Mutual Fund, data as on 31 July 2023

Disclaimer: This document has been prepared by HSBC Asset Management (India) Private Limited (HSBC) for information purposes only and should not be construed as i) an offer or recommendation to buy or sell securities, commodities, currencies or other investments referred to herein; or ii) an offer to sell or a solicitation or an offer for purchase of any of the funds of HSBC Mutual Fund; or iii) an investment research or investment advice. It does not have regard to specific investment objectives, financial situation and the particular needs of any specific person who may receive this document. Investors should seek personal and independent advice regarding the appropriateness of investing in any of the funds, securities, other investment or investment strategies that may have been discussed or referred herein and should understand that the views regarding future prospects may or may not be realized. In no event shall HSBC Mutual Fund/HSBC Asset management (India) Private Limited and / or its affiliates or any of their directors, trustees, officers and employees be liable for any direct, indirect, special, incidental or consequential damages arising out of the use of information / opinion herein.

This document is intended only for those who access it from within India and approved for distribution in Indian jurisdiction only. Distribution of this document to anyone (including investors, prospective investors or distributors) who are located outside India or foreign nationals residing in India, is strictly prohibited. Neither this document nor the units of HSBC Mutual Fund have been registered under Securities law/Regulations in any foreign jurisdiction. The distribution of this document in certain jurisdictions may be unlawful or restricted or totally prohibited and accordingly, persons who come into possession of this document are required to inform themselves about, and to observe, any such restrictions. If any person chooses to access this document from a jurisdiction other than India, then such person do so at his/her own risk and HSBC and its group companies will not be liable for any breach of local law or regulation that such person commits as a result of doing so.

© Copyright. HSBC Asset Management (India) Private Limited 2023, ALL RIGHTS RESERVED.

HSBC Mutual Fund, 9-11th Floor, NESCO - IT Park Bldg. 3, Nesco Complex, Western Express Highway, Goregaon East, Mumbai 400063. Maharashtra. GST - 27AABCH0007N1ZS, Email: investor.line@mutualfunds.hsbc.co.in | Website: www.assetmanagement.hsbc.co/in

Mutual fund investments are subject to market risks, read all scheme related documents carefully.