

Product Note

HSBC Low Duration Fund (HLDF) (Erstwhile L&T Low Duration Fund)

Low Duration Fund - An open ended low duration debt scheme investing in instruments such that the Macaulay duration of the portfolio is between 6 months to 12 months (for details on Macaulay's Duration please refer to the SID). A relatively low interest rate risk and moderate credit risk. (HSBC Low Duration Fund has merged into L&T Low Duration Fund and the surviving scheme has been renamed) August 2023

Fund Category	Fund Manager	Benchmark ^{1, 2}	Inception Date	AUM ³
Low Duration	Shriram Ramanathan and Mahesh Chhabria	NIFTY Low Duration Debt Index B-I	04 Dec 2010	Rs. 491.15 Cr

Quantitative	Data	Ν	/linimum Inve	stment
Average Maturity	8.77 Months			Additional
Modified Duration	8.10 Months	Lumpsum ₹ 5.000	SIP ₹ 500	Purchase
Macaulay Duration	8.50 Months	₹ 5,000	₹ 500	₹ 1,000
Yield to Maturity	7.50%			

Why HSBC Low Duration Fund?

- Appropriately positioned to provide a higher carry over the traditional money market category funds while maintaining liquidity
- Rigorous credit selection process to spot mispriced credit opportunities.
- Given the portfolio quality, liquidity and carry over other funds, the fund is well positioned in the current market environment.

Fund Strategy

- Focus on generating returns through a yield-oriented and accrual-based strategy
- · Reasonably good portfolio quality with a diversified mix of assets and liquidity
- The fund has ~80% AAA rated issuers
- Moderate portfolio duration, while providing yield pickup

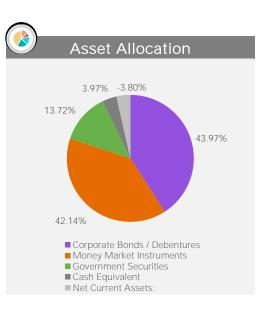
Entry Load : NA, Exit Load: : Nil

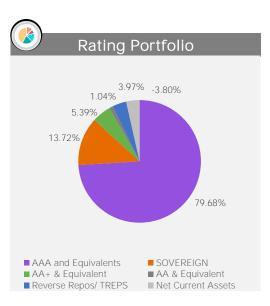
¹As per clause 1.9 of the SEBI Master Circular dated May 19, 2023, on 'Guiding Principles for bringing uniformity in Benchmarks of Mutual Fund Schemes' has introduced two-tiered structure for benchmarking of certain categories of schemes. Accordingly, the benchmark has been classified as Tier 1 benchmark effective from 01 December 2021. ² Fund's benchmark has changed with effect from April 01, 2022. Data as on 31 July 2023

³ AUM is as on 31 July 2023

Portfolio

Issuer	Rating	% to Net Assets
Corporate Bonds / Debentures		43.97%
Power Finance Corporation Limited	CRISIL AAA	7.57%
Indian Railway Finance Corporation Limited	CRISIL AAA	5.45%
Bharti Telecom Limited	CRISIL AA+	5.39%
REC Limited	CRISIL AAA	5.16%
Bajaj Housing Finance Limited	CRISIL AAA	5.11%
National Bank for Agriculture & Rural		
Development	CRISIL AAA	5.06%
Embassy Office Parks REIT	CRISIL AAA	4.07%
Bajaj Finance Limited	CRISIL AAA	3.07%
Indian Oil Corporation Limited	CRISIL AAA	2.05%
TMF Holdings Limited	CRISIL AA	1.04%
Money Market Instruments		
Certificate of Deposit		34.45%
Kotak Mahindra Bank Limited	CRISIL A1+	5.07%
ICICI Bank Limited	ICRA A1+	4.99%
Canara Bank	CRISIL A1+	4.97%
Bank of Baroda	IND A1+	4.97%
Export Import Bank of India	CRISIL AAA	4.87%
Small Industries Development Bank of India	CRISIL A1+	4.80%
Axis Bank Limited	CRISIL A1+	4.78%
Commercial Paper		7.69%
Cholamandalam Investment & Finance		
Company Limited	CRISIL A1+	4.78%
Shriram Finance Limited	CRISIL A1+	2.91%
Government Securities		13.72%
GOI FRB - 22SEP33	SOVEREIGN	12.70%
6.69% GOI 27JUN2024	SOVEREIGN	1.02%
Cash Equivalent		0.17%
TREPS*		3.97%
Net Current Assets:		-3.80%
Total Net Assets as on 31-July-2023		100.00%

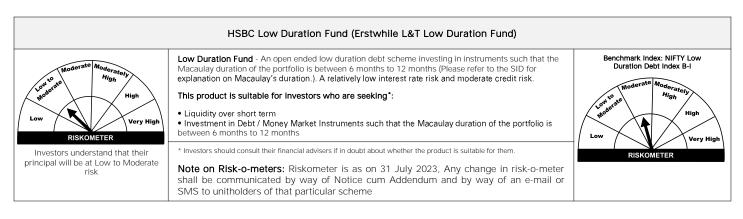




*TREPS : Tri-Party Repo

Investment Objective

The investment objective is to provide liquidity and reasonable returns by investing primarily in a mix of short term debt and money market instruments such that the Macaulay duration of the portfolio is between 6 months to 12 months. However, there can be no assurance or guarantee that the investment objective of the scheme would be achieved.



Potential Risk Class (HSBC Low Duration Fund)							
Credit Risk →	Relatively Low (Class A)	Moderate (Class B)	Relatively High (Class C)				
Interest Rate Risk↓							
Relatively Low (Class I)		B-I					
Moderate (Class II)							
Relatively High (Class III)							
A Scheme with Relatively Low interest rate risk and Moderate credit risk.							

Potential Risk Class ('PRC') matrix indicates the maximum interest rate risk (measured by Macaulay Duration of the scheme) and maximum credit risk (measured by Credit Risk Value of the scheme) the fund manager can take in the scheme. PRC matrix classification is done in accordance with and subject to the methodology/ guidelines prescribed by SEBI to help investors take informed decision based on the maximum interest rate risk and maximum credit risk the fund manager can take in the scheme, as depicted in the PRC matrix.

Past performance is not an indicator of future returns. Source: HSBC Mutual Fund, Data as on 31 July 2023

Disclaimer: This document has been prepared by HSBC Asset Management (India) Private Limited (HSBC) for information purposes only and should not be construed as i) an offer or recommendation to buy or sell securities, commodities, currencies or other investments referred to herein; or ii) an offer to sell or a solicitation or an offer for purchase of any of the funds of HSBC Mutual Fund; or iii) an investment research or investment advice. It does not have regard to specific investment objectives, financial situation and the particular needs of any specific person who may receive this document. Investors should seek personal and independent advice regarding the appropriateness of investing in any of the funds, securities, other investment or investment strategies that may have been discussed or referred herein and should understand that the views regarding future prospects may or may not be realized. In no event shall HSBC Mutual Fund/HSBC Asset management (India) Private Limited and / or its affiliates or any of their directors, trustees, officers and employees be liable for any direct, indirect, special, incidental or consequential damages arising out of the use of information / opinion herein.

This document is intended only for those who access it from within India and approved for distribution in Indian jurisdiction only. Distribution of this document to anyone (including investors, prospective investors or distributors) who are located outside India or foreign nationals residing in India, is strictly prohibited. Neither this document nor the units of HSBC Mutual Fund have been registered under Securities law/Regulations in any foreign jurisdiction. The distribution of this document in certain jurisdictions may be unlawful or restricted or totally prohibited and accordingly, persons who come into possession of this document are required to inform themselves about, and to observe, any such restrictions. If any person chooses to access this document from a jurisdiction other than India, then such person do so at his/her own risk and HSBC and its group companies will not be liable for any breach of local law or regulation that such person commits as a result of doing so. © Copyright. HSBC Asset Management (India) Private Limited 2023, ALL RIGHTS RESERVED.

© Copyright. HSBC Asset Management (India) Private Limited 2023, ALL RIGHTS RESERVED. HSBC Mutual Fund, 9-11th Floor, NESCO - IT Park Bldg. 3, Nesco Complex, Western Express Highway, Goregaon East, Mumbai 400063. Maharashtra. GST - 27AABCH0007N1ZS, Email: investor.line@mutualfunds.hsbc.co.in | Website: www.assetmanagement.hsbc.co/in

Mutual fund investments are subject to market risks, read all scheme related documents carefully.